Cavalier Cowboys Wednesday Match

March 12, 2025 By: Major BS Walker

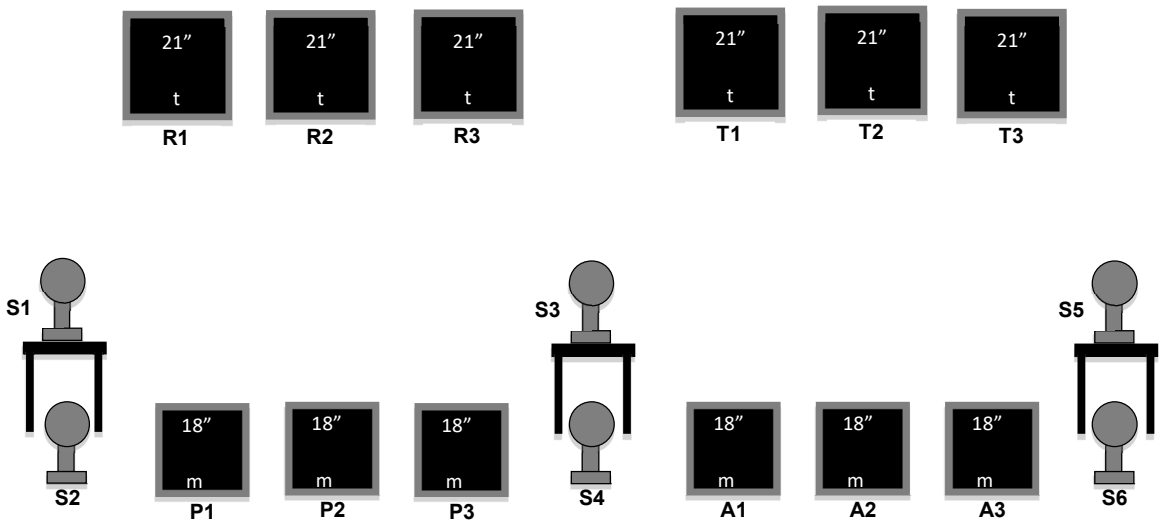

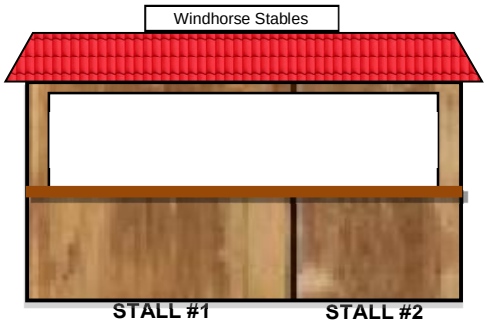

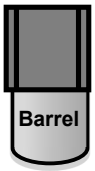

STAGE 1

Round Count: 10, 10, 4+ Shooting Order: Rifle, Shotgun, Pistol

Pistols holstered; Rifle & Shotgun staged on the barrel

Start & stay at the barrel with hands at low surrender, when ready say, “Oh No”. At the beep with rifle single tap T1- T3, (1-2-3-2-1) then repeat. Next with shotgun shoot KD’s S3- S6 in any order. Last with pistols shoot A1- A3 with the same instructions as the rifle.

STAGE 2

Round Count: 10, 10, 2+ Shooting Order: Rifle Not Last

Pistols holstered shot from the barrel; Rifle staged and shot in Stall 2, Shotgun staged safely and shot from either stall 2 or the barrel

Start at position of choice with hands at low surrender, when ready say, “Oh No”. At the beep

Rifle shot on R1- R3 and pistols shot on A1- A3, (2-2-2-1-3 – 1-3-2-2-2)

Shotgun is shoot any 2 KD’s from either location

STAGE 3

Round Count: 10, 10, 4+ Shooting Order: Pistol, Rifle, Shotgun

Pistols holstered; Rifle staged in stall 2, Shotgun staged on the barrel

Start standing in stall 2 with hands at low surrender, when ready say “Oh No”. At the beep with pistols shoot P1- P3, (1-2-2-3-3-3-2-2-1-1). Next with rifle shoot R1- R3 with the same instructions as the pistols. Last from the barrel shoot KD’s S3- S6 in any order.

STAGE 4

Round Count: 10, 10, 4+ Shooting Order: Pistol, Rifle, Pistol, Shotgun

Pistols are staged 1 on the barrel and 1 in stall 2; Rifle & Shotgun staged in stall 2

Start standing at barrel with hands at low surrender, when ready say “Oh No”. At the beep with pistol shoot A1- A3, (1-3-1-3-2) replace pistol on barrel. Next from stall 2 with rifle shoot R1- R3 with the same instructions as the pistol but twice. Now with the second pistol repeat first pistol sequence on P1- P3. Last with shotgun shoot KD’s S1- S4 in any order.

STAGE 5

Round Count: 10, 10, 6+ Shooting Order: Rifle Not Last

Pistols holstered; Rifle staged on the barrel with both shot from the barrel; Shotgun staged safely shot from the barrel and stall 2

Start at position of choice with hands at low surrender, when ready say “Oh No”. At the beep

Rifle will start on T1 and Pistols will start on A1- if starting with rifle then the order is

(T1-A1-T2-A2-T3-A3-T2-A2-T1,A1) with Pistols - (A1-T1-A2-T2-A3-T3-A2-T2-A1-T1)

Shotgun is shoot all 6 KD’s using both locations, stall 2 and the barrel

STAGE 6

Round Count; 10, 10, 4+ Shooting Order; Rifle, Pistol, Shotgun

Pistols holstered; Rifle and Shotgun staged on the barrel

Start and stay standing at the barrel with hands at low surrender, when ready say “Oh No”. At the beep with rifle shoot T1- T3 starting on the center target T2 by triple tapping each target then place the last round on the center where you started T2. Next with pistols shoot A1- A3 with the same instructions as the rifle. Last with shotgun shoot KD’s S3- S6 in any order.